# 2011 FLORIDA CANCER REPORTING NAACCR V12.1 AND CSV02.03.02

2011 FCDS Educational Webcast Series Steven Peace, BS, CTR Gary Levin, BA, CTR

AL IV

August 18, 2011

floridashealth

UMSylvester

### SUMMARY OF CHANGES


- × 6 Standard NAACCR Data Items Added as "Core" FCDS
- × 6 Florida State-Specific Data Items Added as "Core" FCDS
- × 1 New Marital Status <u>Code Added</u> to existing code set
- \* 1 New Treatment Code Added to Breast Surgery to Primary Site
- × 7 Standard NAACCR Data Items Added as "As Available" FCDS
- \* Check with your software vendor as to status of Florida for 2011

### SUMMARY OF CHANGES

- \* Collaborative Stage (CS) data converted to CSv02.03.02
- × New Site Specific Factor (SSF) requirements
- × Changed Site Specific Factor (SSF) requirements
- \* Changed SSF25 (Discriminator) requirements
- \* Check FCDS Website under What's New !!!
- http://fcds.med.miami.edu
  - \* New 2011 FCDS DAM (record layout, definitions, SSFs)
  - \* New 2011 FCDS Implementation Guide
  - \* New FCDS EDITS Metafile v12.1

### **SOFTWARE - VENDOR OPTIONS**

- **\*** ASK YOUR VENDOR
- ✗ FINISH 2010 CASES BEFORE CONVERTING
- \* 8/31/2011 is FINAL DATE FCDS WILL ACCEPT v12.0 and CSv02.02 coded cases
- \* ALL CASES MUST BE in v12.1 and CSv02.03.02 beginning on 9/1/2011 FULL FCDS v12.1 !!





# 1 Tarana 1 Taranaa </

## 2011 FCDS DAM - REQ'D SSF BY SCHEMA

		TNM/SS	
Schema Number		Required	FCDS Required
116	AdnexaUterineOther	None	None
147	AdrenalGland	None	None
66	AmpullaVater	None	None
59	Anus	None	None
50	Appendix	2,11	2,11
65	BileDuctsDistal	25	25
61	BileDuctsIntraHepat	10	10
63	BileDuctsPerihilar	25	25
68	BiliaryOther	None	None
128	Bladder	2	2
95	Bone	None	None
143	Brain	None	1
106	Breast	3,4,5	1,2,3,4,5,8,9,10,11,12,13,14,15,16,21,22,23
25	BuccalMucosa	1	1
51	CarcinoidAppendix	2	2
110	Cervix	None	None
144	CNSOther	None	1
53	Colon	2	2,7,9,10
131	Conjunctiva	1	1
112	CorpusAdenosarcoma	2	2


# FCDS EDITS METAFILE, V12.1


- \* FCDS/NAACCR EDITs Metafile Updated metafiles will be posted here when there are corrections/changes, so check this page for new versions:
  - + 12.1, posted 7/7/2011 12:45pm, ×12.1 Metafile changes



### HTTP://WWW.FCDS.MED.MIAMI.EDU







# NEW DATA ITEMS - ALL CASES

I. Newly reportable data items required to be collected

A. Standard Data Item added to FCDS CORE (Required for	ALL Cases)
--------------------------------------------------------	------------

NAACCR Item #	Item Name	Start Position	Stop Position	Length
1430	Reason for No Radiation	1592	1592	1
2465	NPI – Physician – Managing	4395	4404	10
2475	NPI – Physician – Follow-Up	4413	4422	10
2485	NPI – Physician – Primary Surg	4431	4440	10
2495	NPI – Physician 3 (Rad Oncologist)	4449	4458	10
2505	NPI – Physician 4 (Medical Oncologist)	4467	4476	10

### **NEW DATA ITEMS - ALL CASES**

B. State-Specific Data Item added to FCDS CORE (Required for ALL Cases)

NAACCR Item #	Item Name	Start Position	Stop Position	Length
2200	Height at Diagnosis	2520	2521	2
2200	Weight at Diagnosis	2522	2524	3
2200	Tobacco Use – Cigarette	2525	2525	1
2200	Tobacco Use – OthSmoke	2526	2526	1
2200	Tobacco Use – SmokelessTob	2527	2527	1
2200	Tobacco Use – NOS	2528	2528	1



### **NEW CODES FOR EXISTING DATA ITEMS**

- C. New Codes Added to Existing Fields a. NAACCR Item # 150 Marital Status at DX Code 6 Unmarried or

  - NAACCR item # 1290 RX SUMM Surgery Primary Site BREAST Code 76 Bilateral mastectomy for a single tumor involving both breasts, as for bilateral inflammatory carcinoma

### "AS AVAILABLE" DATA ITEMS FOR TRANSMIT

### D. Additional Data Items to Include in Transmission "As Available"

All CoC-Approved Registries are required to collect Clinical TNM data items. FCDS encourages all software vendors to include the following CoC-Required data items as part of the FCDS Data Transmission for one year of data collection (2011 only). Please note table below:

NAACCR Item #	Item Name	Start Position	Stop Position	Length
940	TNM Clin T	958	961	4
950	TNM Clin N	962	965	4
960	TNM Clin M	966	969	4
970	TNM Clin Stage Group	970	973	4
980	TNM Clin Descriptor	974	974	1
990	TNM Clin Staged By	975	975	1
1060	TNM Edition Number	938	939	2

### "AS AVAILABLE" DATA ITEMS FOR TRANSMIT

### E. Items Collected "As Available" and the 5 "NPI-Physician" Data Items

"Blanks" are allowed in any of the "As Available" or "NPI-Physician" data items. FCDS encourages all registries and vendors to attempt to identify, capture and code all data items, including the "as available" and the 5 "NPI-Physician" data items. However, FCDS recognizes these items may not be available or may not be applicable to all cases. "Blanks" are acceptable in these fields when data are not available.





## **REASON FOR NO RADIATION**

 Reason for No Radiation identifies why radiation therapy was not provided to the patient and distinguishes a physician's not recommending this therapy due to contraindicating conditions from a patient's refusal of a recommended treatment plan.

### **REASON FOR NO RADIATION**

1	Code	Definition
1	0	Radiation therapy was administered.
/	1	Radiation therapy was not administered because it was not part of the planned first course treatment.
/	2	Radiation therapy was not recommended/administered because it was contraindicated due to other patient risk factors (comorbid conditions, advanced age, progression of tumor prior to planned radiation etc.).
/	5	Radiation therapy was not administered because the patient died prior to planned or recommended therapy.
/	6	Radiation therapy was not administered; it was recommended by the patient's physician, but was not administered as part of first course treatment. No reason was noted in patient record.
/	7	Radiation therapy was not administered; it was recommended by the patient's physician, but this treatment was refused by the patient, the patient's family member, or the patient's guardian. The refusal was noted in patient record.
I	8	Radiation therapy was recommended, but it is unknown whether it was administered.
I	9	It is unknown if radiation therapy was recommended or administered. Death certificate and autopsy cases only.

### NATIONAL PROVIDER ID (NPI) - PHYSICIANS

- Identifies the physician(s) responsible for the management of the patient during diagnosis and/or treatment for this cancer
- \* Record the 10-digit NPI for each physician
  - + Managing Physician
  - + Follow-Up Physician
  - + Primary Surgeon
  - + Radiation Oncologist
  - + Medical Oncologist
- NPI should be recorded "as available"
  Individual NPI may be left blank when not applicable

### NATIONAL PROVIDER ID (NPI) - PHYSICIANS

- \* FCDS encourages all registries and vendors to attempt to identify, capture, code and transmit all required and "as available" data items, including Physician NPI number.
- \* CoC Facilities already collect these data
- Non-CoC Facilities and Contractors MUST enter NPI or provide text documentation as to specific physician(s) providing care to each patient – TEXT REQUIREMENT.

### NPI LOOKUP ON INTERNET


NPI Registry Search			
perform a wild card search, at least to "Ch"". Wild card searches are only a	vo characters must be entered bet vailable on the Provider First Nam	ore the "". For example	e, you must enter data for at least one other field. To le, to search for data beginning with "Ch", enter and Practice Address City fields.
Information in the NPI Registry is upd	ated daily.		
	NPI		
	Provider First Name		
	Provider Last Name		
	Practice Address City		
	Practice Address State		

### **HEIGHT AT DIAGNOSIS (INCHES)**

- \* Enter the patient's height at the time of diagnosis
- \* Enter the patient's height in inches
- × Different tumors for the same patient may have different values
- Height can be found in Nursing Interview Guide, Flow Chart, or Vital Stats section from the patient's hospital medical record or physician office record.
- × See Appendix I for converting feet to inches.
- × Code "98" for 98 inches or greater.
- × Code "99" for unknown height.

### HEIGHT AT DIAGNOSIS (INCHES)





### WEIGHT AT DIAGNOSIS (LBS)


- × Enter the patient's weight at the time of diagnosis
- \* Enter the patient's weight in pounds
- ★ Different tumors for the same patient may have different values
- Patients with a weight of less than 100 pounds should be recorded with a leading 0
- × Code "999" for unknown weight
- × See Appendix J for converting kilograms to pounds

### WEIGHT AT DIAGNOSIS (LBS)



OSIS (LBS)		
	ndix J grams to Pounds	
ofe that 1 kg = 2.2 pounds If pound values are rounded to the neares	st whole number; values with decimal place	
and greater are rounded up)		
ounding errors may result in small differe	nces	
Kg	Pounds	
23	51	
24	53	
25	55	
26	57	
27	59	
28	62	
29	64	
30	66	
31	68	
32	70	
33	73	
34	75	
35	77	
36	79	
37	81	
38	84	
39	86	
40	88	
41	90	
42	92	
43	95	
44	97	
45	99	
46	101	25
47	103	25

### BODY MASS INDEX (BMI) - CALCULATED



### **TOBACCO USE - 4 FIELDS**

- × TobaccoUseCigarette -Cigarette smoking
- \* TobaccoUseOtherSmoke Smoking tobacco products other than cigarettes (e.g., pipes, cigars, kreteks)
- \* TobaccoUseSmokeless Smokeless tobacco products (e.g, chewing tobacco, snuff, etc.)
- × TobaccoUseNOS Tobacco, NOS

### **TOBACCO USE CODING**

Tobacco use should be recorded from the Nursing Interview Guide, Flow Chart, Vital Stats or Nursing Assessment section, or other available source from the patient's hospital medical record or physician office record.

Codes	Description
0	Never used
1	Current user
2	Former user, quit within one year of the date of diagnosis
3	Former user, quit more than one year prior to the date of diagnosis
4	Former user, unknown when quit
9	Unknown/not stated/no smoking specifics provided

If the medical record only indicates "No," use code 9 ("Unknown")
If the medical record indicates "None," use 0 ("Never Used")

# NEW SITE SPECIFIC FACTORS REQ'D

Schema	SSF
Appendix	SSF7, SSF10
BileDuctsIntraHepat	SSF10
Colon	SSF7, SSF9, SSF10
HemeRetic	SSF1
KaposiSarcoma	SSF2, SSF3, SSF4
MyelomaPlasmaCellDisorder	SSF2, SSF3
Rectum	SSF5, SSF7, SSF9, SSF10
Testis	SSF13, SSF15, SSF16

### 2011 FCDS DAM - REQ'D SSF BY SCHEMA

Schema Number	Schema Name	TNM/SS Required	FCDS Required
116	AdnexaUterineOther	None	None
147	AdrenalGland	None	None
66	AmpullaVater	None	None
59	Anus	None	None
50	Appendix	2,11	2,11
65	BileDuctsDistal	25	25
61	BileDuctsIntraHepat	10	10
63	BileDuctsPerihilar	25	25
68	BiliaryOther	None	None
128	Bladder	2	2
95	Bone	None	None
143	Brain	None	1
106	Breast	3,4,5	1,2,3,4,5,8,9,10,11,12,13,14,15,16,21,22,23
25	BuccalMucosa	1	1
51	CarcinoidAppendix	2	2
110	Cervix	None	None
144	CNSOther	None	1
53	Colon	2	2,7,9,10
131	Conjunctiva	1	1
112	CorpusAdenosarcoma	2	2



# DATES TO REMEMBER

x 8/31/2011 - Last Date for v12.0/CSv02.02

- × 9/1/2011 FULL FCDS CONVERSION
- × 9/1/2011 ALL CASES MUST BE ABSTRACTED
  - +NAACCRv12.1
  - + FCDS 2011 Requirements
  - + CSv02.03.02